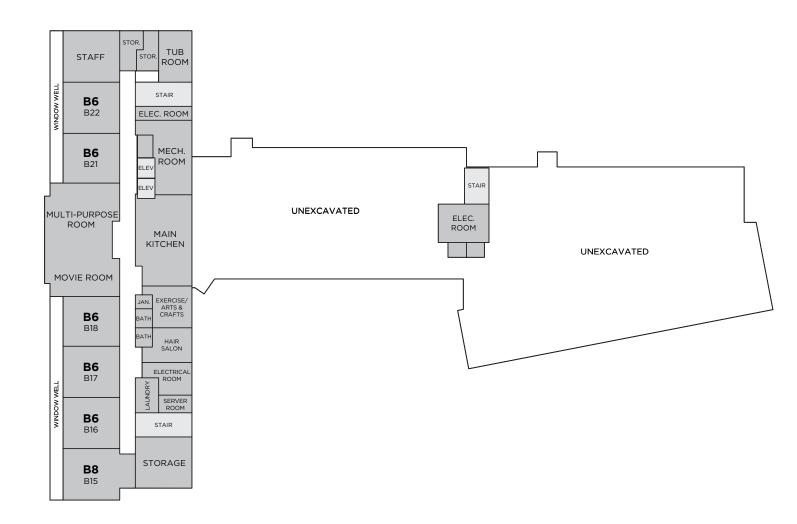


### BASEMENT FLOOR PLANS



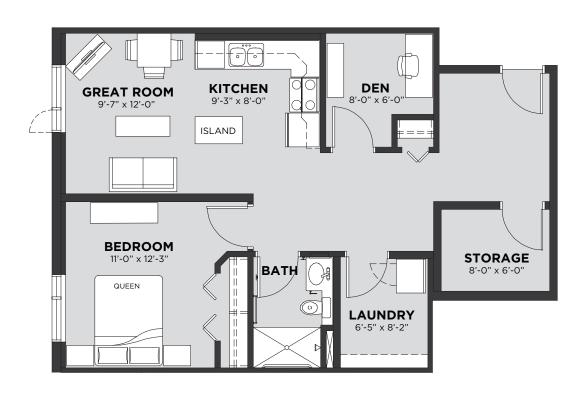




LOWER FLOOR **>** 



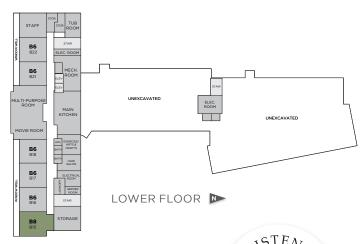




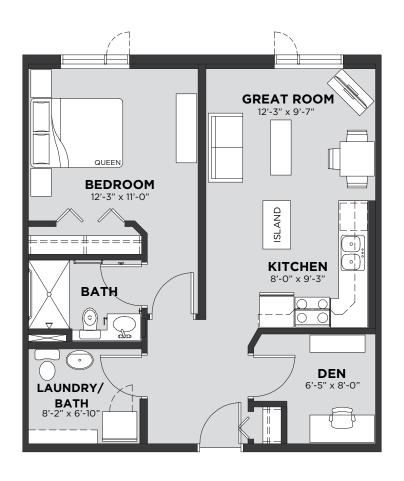
# Suite B15 Floor Plan B8

913 SQ FT

- 1 Bedroom + Den
- 1 Bathroom
- Ample Storage
- In-Suite Laundry







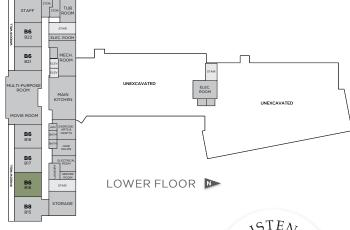
# Suite B16 Floor Plan B6

741 SQ FT

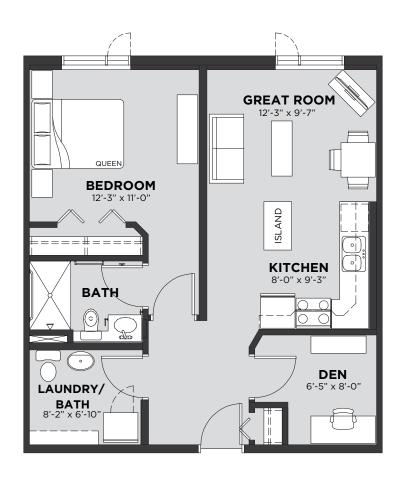
- 1 Bedroom + Den
- 1.5 Bathrooms
- In-Suite Laundry

Floorplan also available in suites:

- B17
- B18
- B21
- B22







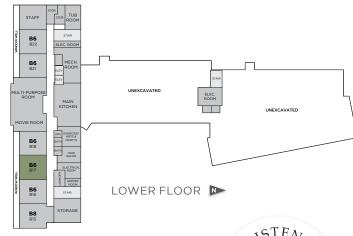
# Suite B17 Floor Plan B6

741 SQ FT

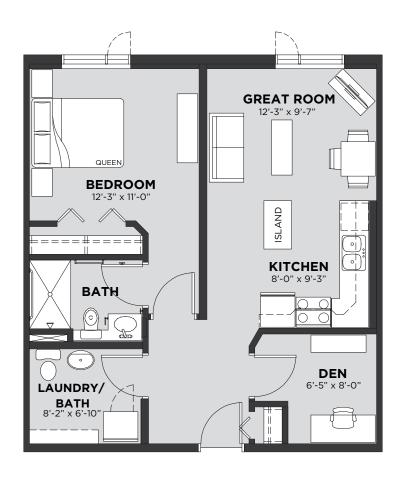
- 1 Bedroom + Den
- 1.5 Bathrooms
- In-Suite Laundry

Floorplan also available in suites:

- B16
- B18
- B21
- B22







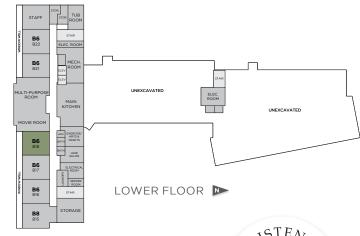
# Suite B18 Floor Plan B6

741 SQ FT


- 1 Bedroom + Den
- 1.5 Bathrooms
- In-Suite Laundry

Floorplan also available in suites:

- B16
- B17
- B21
- B22







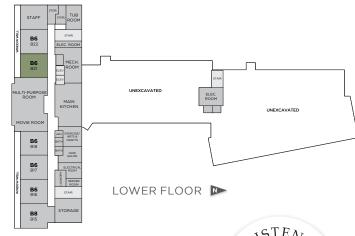
# Suite B21 Floor Plan B6

741 SQ FT


- 1 Bedroom + Den
- 1.5 Bathrooms
- In-Suite Laundry

Floorplan also available in suites:

- B16
- B17
- B18
- B22







### Suite B22 Floor Plan B6

741 SQ FT

- 1 Bedroom + Den
- 1.5 Bathrooms
- In-Suite Laundry

Floorplan also available in suites:

- B16
- B17
- B18
- B21

